THE INFORMATION CONTAINED IN THIS DRAWING IS THE SOLE PROPERTY OF SUNCOR STAINLESS. ANY REPRODUCTION IN PART OR WHOLE WITHOUT THE WRITTEN PERMISSION OF SUNCOR STAINLESS IS PROHIBITED.

REVISIONS				
ZONE	REV	DESCRIPTION	DATE	APPROVED
	A	NEW DRAWING	XX	XX

NOTES:

1. HAND RAIL SYSTEM CONSISTING OF SUNRAIL STYLE WITH HORIZONTAL WIRE ROPE & BOTTOM RAIL.

2. DRAWING AND DIMENSIONS BASED UPON CUSTOMER SUPPLIED DRAWINGS

3. ALL DIMENSIONS AND RAILING DETAILS ARE PENDING CUSTOMER APPROVAL

4. 36" HAND RAIL SYSTEM CONSISTING OF 2" DIA BRUSHED 16 GAUGE 316 SS TUBING, CAST 316 SS FITTINGS, EPOXY CONNECTIONS AT JOINTS

Deck or mounting area and stair dimensions MUST be confirmed by the customer and or contractor. Suncor/Atlantis rail will NOT be responsible for errors or misinterpretations of the railing system designed by us based upon customer confirmed dimensions. Additional drawing time to change the design or correct for errors after signing will result in additional costs as well as any changes to parts made per the drawing.
Carefully review the drawing before signing and accepting.

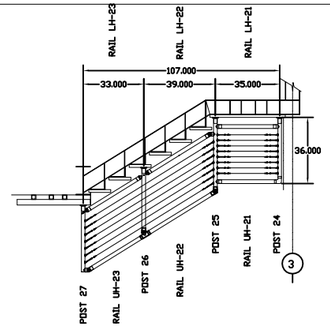

STAIR ELEVATION 'A'
NTS

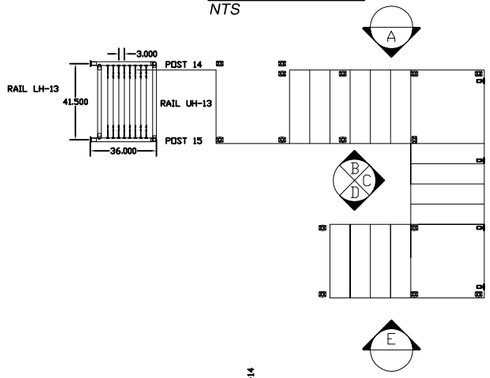

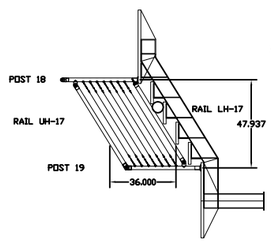

STAIR ELEVATION 'C'
NTS

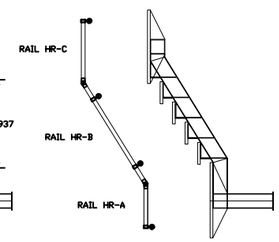

HANDRAIL ELEVATION
NTS

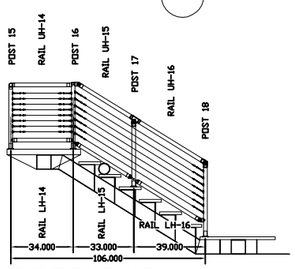

STAIR ELEVATION 'B'
NTS

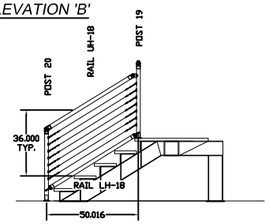

STAIR ELEVATION 'D'
NTS

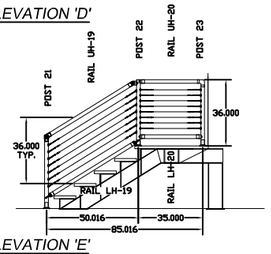

STAIR ELEVATION 'E'
NTS

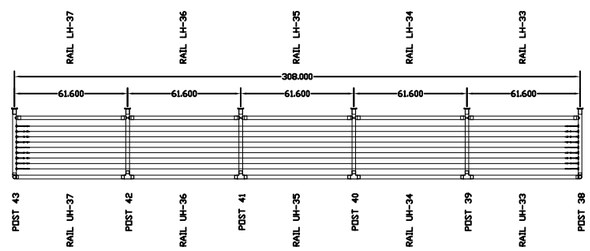

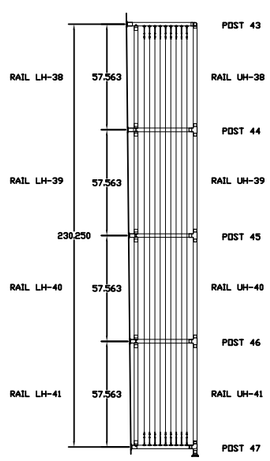

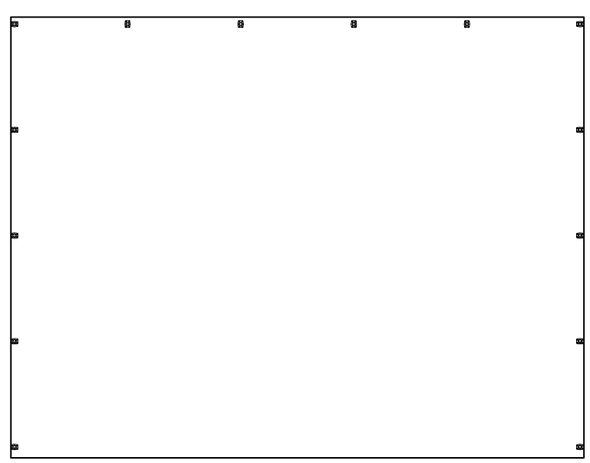

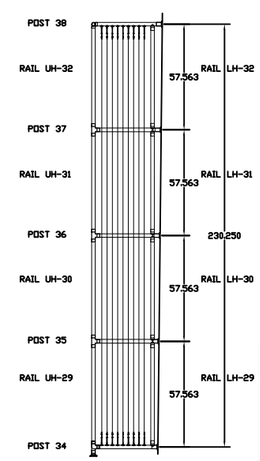

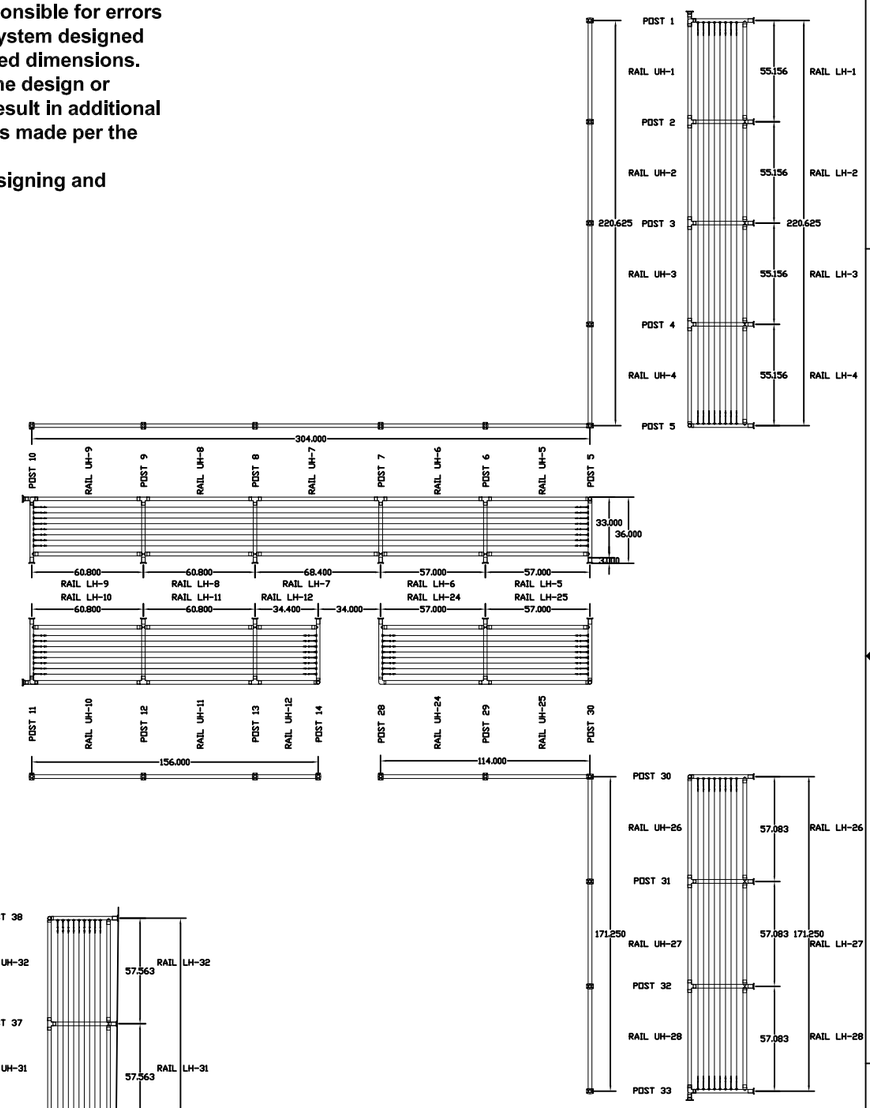

SIGNATURE: _____ DATE: _____

UNLESS OTHERWISE SPECIFIED DIMENSIONS ARE IN INCHES TOLERANCES ARE:			CAD GENERATED DRAWING DO NOT MANUALLY UPDATE	
FRACTIONS ± 1/64"	DECIMALS .X ±0.05 .XX ±0.01 .XXX ±0.005	ANGLES ±1/2	APPROVALS	DATE
			DRAWN XX	XX
MATERIAL 316SS			CHECKED	
			RESP ENG	
FINISH BRUSHED			MFG ENG	
			QUAL ENG	

ATLANTIS RAIL SYSTEMS

SUNRAIL NAUTILUS 2
CUSTOM SUNRAIL - 36"

SIZE	FSCM NO.	DWG NO.	REV
D		XXXXXXXXXXXX	A

SCALE FULL | CAD FILE: XXXXXXXXXXXX | SHEET